

Safe Harbor Statement

This presentation contains certain forward-looking statements.

These forward-looking statements may be identified by words such as 'believes', 'expects', 'anticipates', 'projects', 'intends', 'should', 'seeks', 'estimates', 'future' or similar expressions or by discussion of, among other things, strategy, goals, plans or intentions. Various factors may cause actual results to differ materially in the future from those reflected in forward-looking statements contained in this presentation, among others:

- 1. pricing and product initiatives of competitors;
- 2. legislative and regulatory developments and economic conditions;
- 3. delay or inability in obtaining regulatory approvals or bringing products to market;
- 4. fluctuations in currency exchange rates and general financial market conditions;
- uncertainties in the discovery, development or marketing of new products or new uses of existing products, including without limitation negative results of clinical trials or research projects, unexpected side-effects of pipeline or marketed products;

- 6. increased government pricing pressures;
- 7. interruptions in production
- 8. loss of or inability to obtain adequate protection for intellectual property rights;
- 9. litigation;
- 10. loss of key executives or other employees; and
- 11. adverse publicity and news coverage.

TTY Biopharm cautions that this foregoing list of factors is not exhaustive. There may also be other risks that management is unable to predict at this time that may cause actual results to differ materially from those in forward-looking statements.

You are cautioned not to place undue reliance on these forward-looking statements, which speak only as of the date on which they are made. TTY Biopharm undertakes no obligation to update publicly or revise any forward-looking statements. Any statements regarding earnings growth is not a profit forecast and should not be interpreted to mean that TTY Biopharm's earnings or earnings per share for this year or any subsequent period will necessarily match or exceed published earnings or earnings per share forecasts of TTY Biopharm Company Limited.



Company Overview

Market Deployment

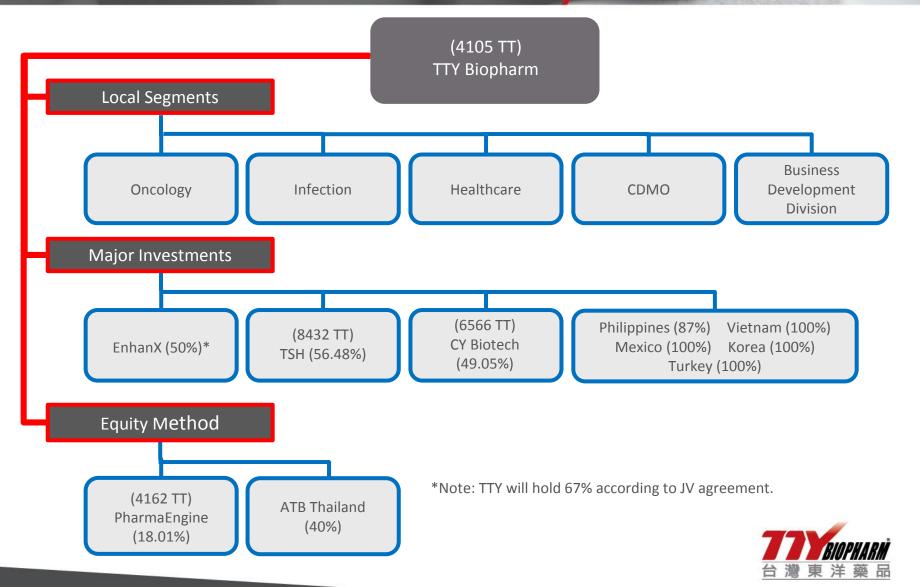
Pipeline Status

Financials & ESG Performance

Summary

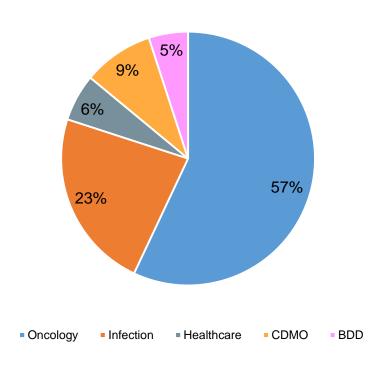


Structure

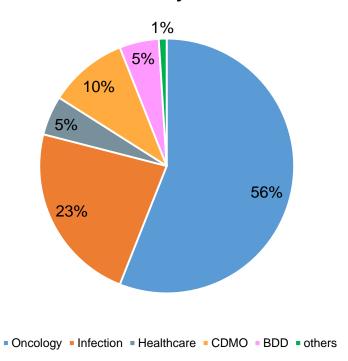


Revenue Breakdown

sales breakdown year 1~3Q/2021



sales breakdown year 1~3Q/2020





Major Products (1)

Oncology (TOT)

Solid Tumor





















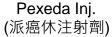




(Cancer)

Lonsurf (朗斯弗膜衣錠)























Hematology



Ivic (癌微可膜衣錠)











Supportive Care





Otril (嘔速停靜脈 注射劑)



Painkyl (平舒疼口頰 溶片)



Zobonic (抑骨凍晶靜脈 注射劑)





Major Products (2)

Oncology (TOT)

Intensive Care (TIT)

Health Care (THT)

Brosym C+S (博益欣)



Cepiro (希比洛靜脈乾粉注射劑)



Colimycin (克痢黴素注射劑)



Cubicin (救必辛注射劑)



Flucelvax (輔流威適流感疫苗)



Flusine (弗路欣錠)



Lipo-AB (立博黴)



Maxtam (抑酉每靈注射劑)



METACIN (西腹黴素注射劑)



Oncology (TOT)

Intensive Care (TIT)

Health Care (THT)

Alginos (胃逆舒)



Algitab (艾胃逆服)



BIO-CAL PLUS (滋骨咀嚼錠)



Sulfin (速復利錠)



"Keeogo" Powered Walking Assistance Device



"RM" Wearable Powered Hand Rehabilitation Device





Company Overview

Market Deployment

Pipeline Status

Financials & ESG Performance

Summary



Company Overview



- Founded in 1960, restructured in 1996
- Traded in the Taiwan TPEx

(2001, Code: 4105)

■ Shares outstanding: 248.65 Million Shares

■ TTY Biopharm consolidated sales as of

2020- NTD 4.22B (USD 148M)

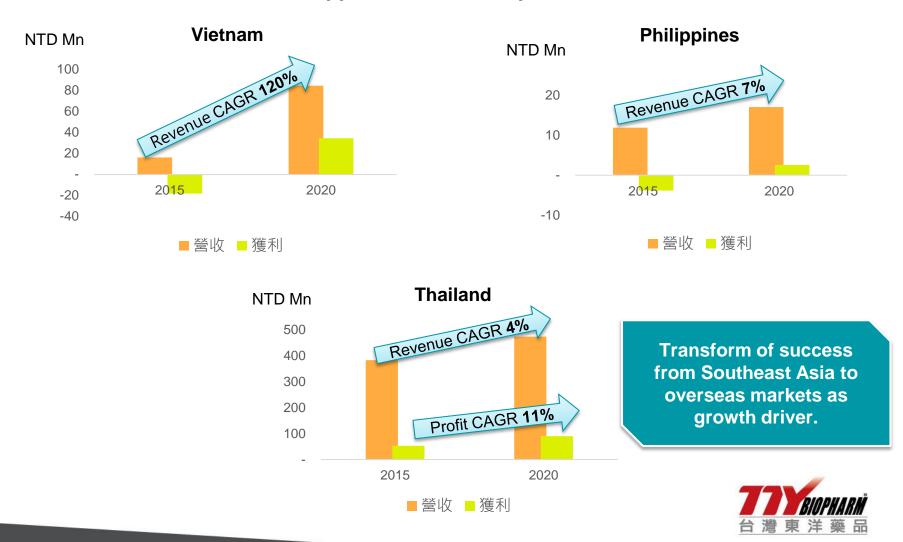
2019- NTD 4.47B (USD 148M)

Headquarter: Taipei, Taiwan

Number of employees: 538

Overseas Market Revenue & Profit

Vietnam & Philippines turned into profit since 2018.



Company Overview

Market Deployment

Pipeline Status

Financials & ESG Performance

Summary



Specialty Development / New drugs, Difficult Generic drugs

Product	Туре	Indication	Market value (USD Mn)	Original Pharma	Patent Expire	Expected to market
Pegylipo (EU)		Ovarian Cancer	600	JJ	2016	2023
*Lipo AB	liposome	Fungal Infection	440	Gilead (liposome type)	2008	2022
Enx-200		MS Acute	1,700 (similar BBB diseases)			2026
Octreotide	microsphere	Acromegaly	1,630	Novartis	2017	2024

^{*}Acquired BE by end of November, 2021.

Risperidone	microsphere	Mental Disorder	960	JJ (non microsphere)	2020	
Leuprolide	microsphere	Prostate Cancer	1,240	TAP/ Abott & Takeda	2008	
LGIA 10	microsphere	Diabetes	910			

Liposome & Microspheres as Technology Platform



TTY Development & License-in Products

TTY Development

Product	Туре	Indication	Approval expected time	
*Arsenic Trioxide	Generic	Acute Promyelocytic Leukemia, APL	USA 2021 Approv	
TTY_2	Generic	Multiple Myeloma, MM	Taiwan 2022-2023 Thailand 2023-2024 Malaysia 2024-2025	2021
TTY_3	New Dosage Form	Infection caused by Gram-negative bacteria	Taiwan 2022	
TTY_4	Generic			
TTY_5	New Unit New Drug	Osteoporosis (Paget's disease of bone)	Taiwan 2022	

License-in

Product	Indication	Partner	Expected to Market	
Trabectedin (Yondelis)	Soft Tissue Sarcoma	Spain Co.	2020.9	
Remimazolam	Check Sedation General Anesthesia ICU Sedation	Paion AG	2022 Sig	ned contract n 2021.3.5
TTY_W	Onychomycosis	Japan Co.	1H/2022	
TTY_Y	Chicken Pox Prevention	Japan Co.	2022	
TTY_Z	Multiple Myeloma	Taiwan Co.	2022	

Overseas markets penetration & pipeline development as the Dual Growth Engine.



Development Strategy- Growth Momentum

Sales

Deepen the sales channels to expand the territory of domestic and overseas markets.

R&D & Manufacturing

Create PIC/S GMP production technology threshold.
Focus on R&D technology & enlarge the potential of specialty development.

Strategic Cooperation

Evaluation of strategic partners Establish Biotechnology Alliance Explore M&A opportunities Become international corporate



Company Overview

Market Deployment

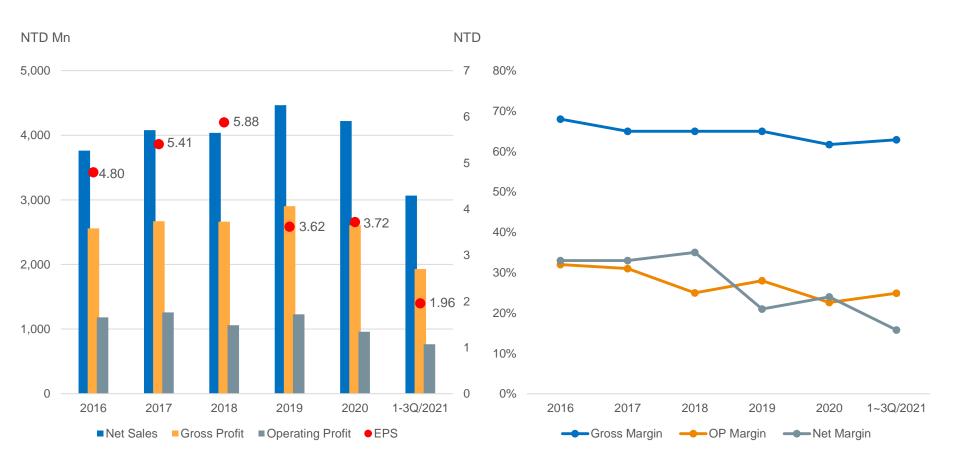
Pipeline Status

Financials & ESG Performance

Summary



Financial Performance (Consolidated)





1~3Q/2021 Financials

NTD in Mn

No. or	1~3Q/2021		1~3Q/2020		Variance	V V
Item	Amount	%	Amount	%	Variance	YoY
Net Sales	3,067	100%	3,019	100%	48	2%
Gross Profit	1,928	63%	1,927	64%	1	0.1%
Operating Expenses	(1,164)	38%	(1,216)	40%	(52)	-4%
Operating Profit	764	25%	714	24%	50	7%
Non-Operating Income (Loss)	(102)	-3%	157	5%	(259)	-165%
Income before Tax	662	22%	871	29%	(209)	-24%
Net Income (Consolidated)	484	16%	706	23%	(222)	-31%
Net Income (TTY)	488	16%	662	22%	(174)	-26%
EPS (NT)	1.9	06	2.6	66	(0.70)	-26%
Gross Margin	62.9%		63.9%		-1.0%	
Operating Margin	24.9	9%	23.	7%	1.2	%
Net Margin	15.8	3%	23.	4%	-7.6	5%



Solid Balance Sheet and Stable Cash flow

Balance Sheet

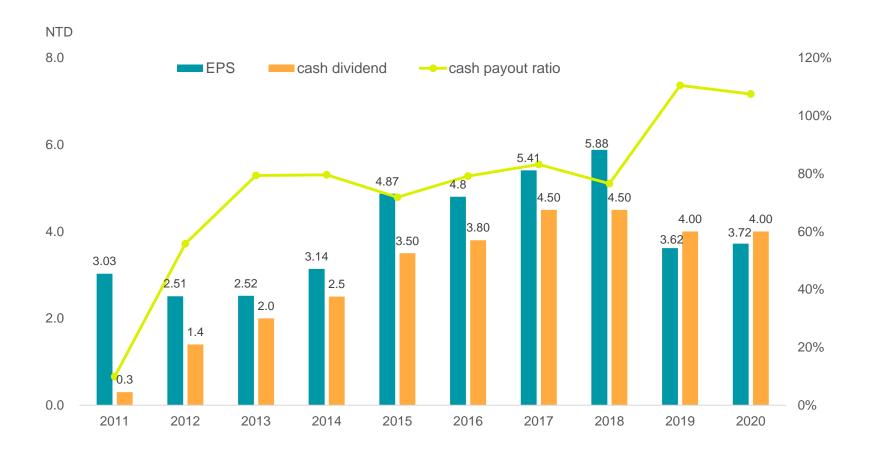
NTD Mn	3Q/2021	3Q/2020
Total Debt	1,876	2,500
Net Debt	(969)	(107)
Net Debt/Equity	-20%	-2%
Current Ratio	138%	173%
Book value/share(NT\$)	19.5	20.8

Cash Flow

NTD Mn	1~3Q/2021	1~3Q/2020
from Operating	710	303
from Investing	(103)	115
from Financing	(267)	(459)
FX Impact	(32)	(41)
Net Cash Flow	308	(82)
Beginning Balance	2,224	2,422
Ending Balance	2,532	2,340



Dividend Payout





ESG Focus

5 Consecutive Years Ranked in the Top 5% OTC companies by TWSE Corporate Governance Evaluation. Top 10% of TPEx-listed and OTC companies in non-financial nor electronic stocks with 2 Consecutive Years a market value of more than NT\$10 billion. Female Directors 2 were elected as directors to reflect gender diversity in the BoD. 42.65% of female in the company hold key-leadership positions, which achieves **Gender Equality** gender equality in the workplace. Average 100% attendance within a total 7 BoD meetings in 2020. BoD Manufacturing Sites The discharged sewage and air pollutants are far below the government's management standards. 2020 Risk management center under the Sustainability Committee established to implement corporate sustainability and respond to climate change. 2020 Award of Best Companies to Work for in Asia 2020 Taiwan Edition.



100

Company Overview

Market Deployment

Pipeline Status

Financials & ESG Performance

Summary



Summary

Product Pipeline

- A Generic drug, Arsenic Trioxide, received US FDA approval in October, 2021.
- Lipo-AB (North America) / Pegylipo (Europe) and Octreotide (North America) markets are in progress continuously.
- Continue to expand revenue scale through license-in.
- Self-developed products to expand the scale of revenue.
- Combine with the existing orthopedic synergy to expand the medical and healthcare market.

Dividend Policy

Maintain cash payout rate above 75%.

2022 Business Outlook

- Revenue of domestic sales is expected to increase 5%-10% annually.
- Strengthen the OEM or distribution business of various vaccines.
- Expected milestone income from global partners.
- Strengthen R&D capabilities and introduce new products through license-in actively.



