

WELCOME TO JOIN US

Q1/2024 Investors Conference 3/27/2024





Safe Harbor Statement

This presentation contains certain forward-looking statements.

These forward-looking statements may be identified by words such as 'believes', 'expects', 'anticipates', 'projects', 'intends', 'should', 'seeks', 'estimates', 'future' or similar expressions or by discussion of, among other things, strategy, goals, plans or intentions. Various factors may cause actual results to differ materially in the future from those reflected in forward-looking statements contained in this presentation, among others:

1 pricing and product initiatives of competitors;

2 legislative and regulatory developments and economic conditions;

3 delay or inability in obtaining regulatory approvals or bringing products to market;

4 fluctuations in currency exchange rates and general financial market conditions;

5 uncertainties in the discovery, development or marketing of new products or new uses of existing products, including without limitation negative results of clinical trials or research projects, unexpected side-effects of pipeline or marketed products; 6 increased government pricing pressures;

7 interruptions in production

8 loss of or inability to obtain adequate protection for intellectual property rights;

9 litigation;

10 loss of key executives or other employees; and

11 adverse publicity and news coverage.

TTY Biopharm cautions that this foregoing list of factors is not exhaustive. There may also be other risks that management is unable to predict at this time that may cause actual results to differ materially from those in forward-looking statements. You are cautioned not to place undue reliance on these forward-looking statements, which speak only as of the date on which they are made. TTY Biopharm undertakes no obligation to update publicly or revise any forward-looking statements. Any statements regarding earnings growth is not a profit forecast and should not be interpreted to mean that TTY Biopharm's earnings or earnings per share for this year or any subsequent period will necessarily match or exceed published earnings or earnings per share forecasts of TTY Biopharm Company Limited.



Focus Points

Profitable Sales

. License-in/collaboration/sales 130 drugs in 18 countries globally

- . No. 1 oncology drug sales in Taiwan
- . Steady growth of vaccine products

Operating Outlook

- . Expand domestic and overseas markets through strategic collaboration and R&D potential
- Expected milestone income from global partners
- . Lipo-AB is distributing in the US market continuously
- . Cooperate with a pharmaceutical company to expand cancer drug product portfolio
- . Obtaining licenses for anesthetic drugs (Byfavo), general anesthesia, and self-produced new drugs (Poly B)
- . Adjuvanted influenza vaccine are distributing in Taiwan market

Financial Performance

- . The revenue reached recorded high in year 2023, the operating income hit another milestone
- . Gross profit margin over 60% in 2023
- Maintain cash payout ratio above 75% over the years



Company Overview

Market Deployment
Strategy Development

Financial & ESG Performance



Organization

(4105 TT) **TTY Biopharm Equity Method Main Business Areas Major Investment** Vietnam (100%)(4162 TT) (8432 TT) Pharma

Oncology Antibiotics & Anesthesia

Vaccines & Healthcare

Business Development (Overseas)

CDMO

TSH (56.48%)

CY Biotech (23.12%)

Korea (100%)**Philippines**

(87%)

EnhanX

(50%)

(18.01%)

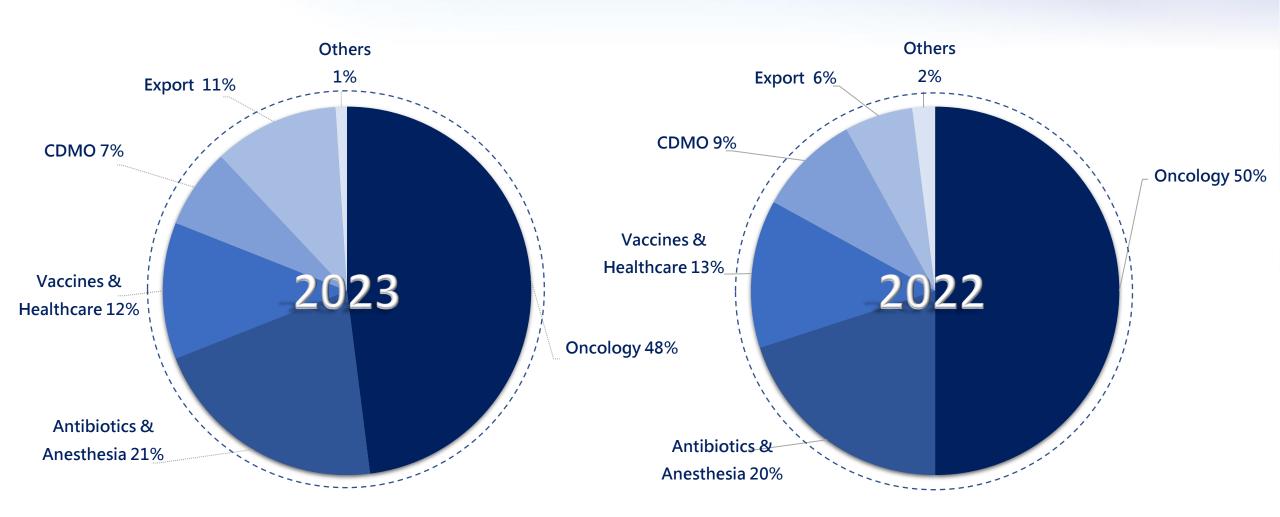
Engine

ATB Thailand

(40%)



Revenue Breakdown





Market Deployment

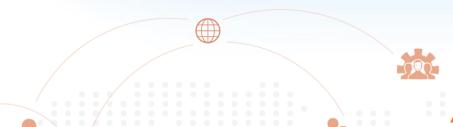
Strategy Development

Financial & ESG Performance

Company Overview



Global Deployment



Core Value

- Rapid development, manufacture and sales
- Complete industrialchain
- Quality focus
- ◆ Increase gross profit
- ◆ Global deployment

Complete Indications

130 products

86 indications

International Strategic Partner

Cooperation with worldrenowned pharmaceutical companies such as Taiho \ Seqirus \ Eugia... etc.





Sales Expanding

Products expanded

to 18 countries









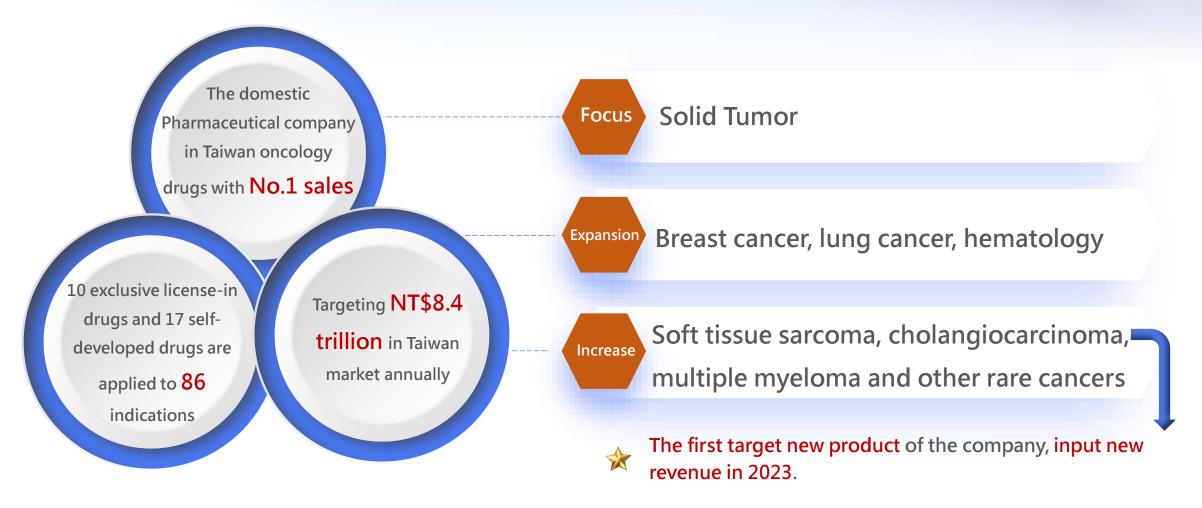
Global Deployment

License-in/collaboration/sales 130 drugs in 18 countries globally





No. 1 Oncology Drug Sales in Taiwan

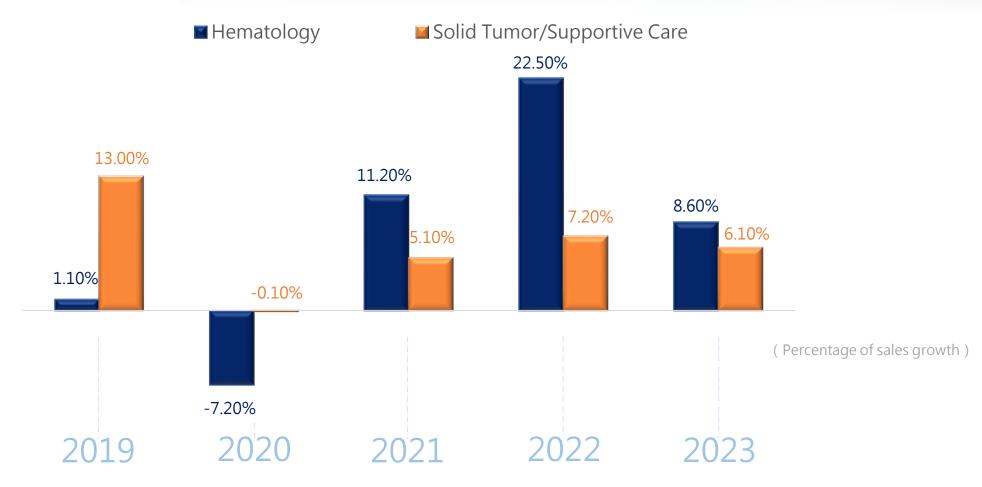


Note: data from Allied Market Research, global market size of oncology drugs was appx. USD 135.5 billion (4.15 trillion NTD), it will be reach USD 274.4 billion (NTD8.4 trillion) in 2030 with CAGR 7.5%.



No.1 Oncology Drugs in Taiwan

Sales of blood cancer is in positive growth.



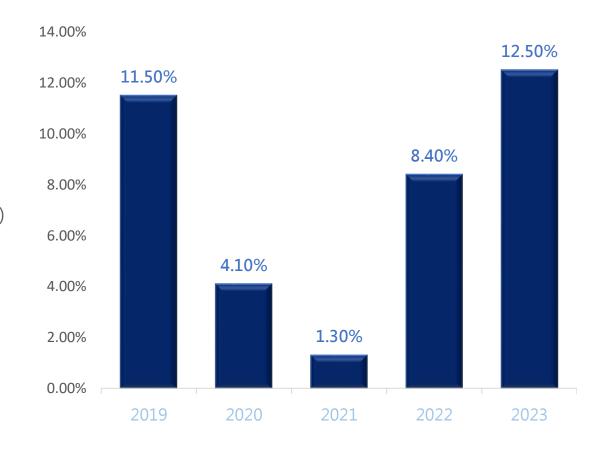
Note: impact from Covid-19 in year 2020



Antibiotic Injections Accounted for The Top 3 in Taiwan

2023 vs 2022

- All products of infections and severe disease sales growth +
 13%
- Brosym sales increases 10% (quantities sales increase + 21%)
- Cubicin sales increase + 17%
- Colimycin sales increase + 14%



(Percentage of sales growth)

Future Products of Antibiotics & Anesthesia

Xerava (Eravacycline)

Position: Complicated intra-abdominal infection, multi-resistant strain infection; future opportunities for lung and bloodrelated infections.

Market size: Approximately 900,000 patient days annually.

Byfavo (Remimazolam)

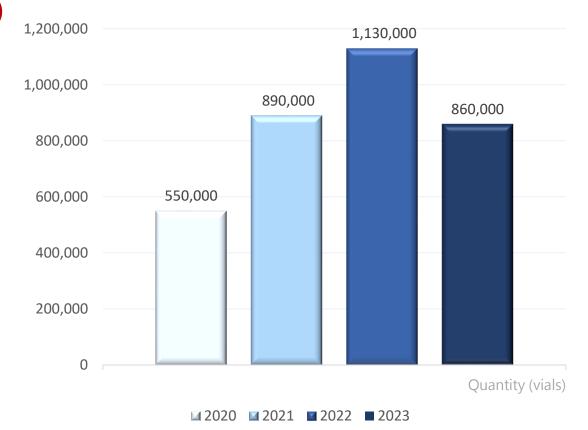
Position: The first development of ultra-short-acting Benzodiazepine (the most commonly used hypnotic and sedative drug).

Market size: Approximately 1.3 million person-times of health examinations annually. It's about 2.5 million person-times of operations will be invested after obtaining new indications on general anesthesia by the end of year 2023.



Flu Vaccine Sales Increase

- Quadrivalent adjuvanted influenza vaccine will cover the middle-aged and elderly population (over 65 years old)
- Influenza vaccine can be given to all citizens over
 6 months old





Core Products of Vaccines

Flucelvax Quad

Position: Self-pay groups under the age of 65, CDC public-funded groups (under the age of 18 and over 50).

Market size: Approximately a total of NTD\$1.8 billion dollars in public-funded and self-pay annually.

Fluad Tetra

Position: Groups of **over 65 years old** (self-pay market).

Market size: Approximately a total of NTD\$0.5 billion dollars annually.



Strategy Development

Financial & ESG Performance

Company Overview

Market Deployment



Dual-track of Inner and Outer Focus

Internal Focus

- ◆ The strategic goal is to complete the cancer and anti-infection product line, and strengthen the market layout in Southeast Asia.
- ◆ Shorten R&D cycle to reach the time to market.
- Optimize the supply chain: reduce costs and increase efficiency to reduce inventory and increase inventory turnover.
- Strategic choice of partners to achieve a win-win situation.

External Extension

- License-in products to expand the company's product portfolio, complete product lines in specific fields, and build sales channels.
- Strengthen international cooperation: jointly develop market territory with strategic partners, and create a synergy alliance of biotechnology.
- ◆ We have comprehensive services of the whole industry chain, from marketing distribution to authorized agency cooperation.
- ◆ It has experience in listing and sales promotion of generic drugs and new drugs, multiple market strategies, and extending the product life cycle.
- Focus on oncology and severe disease fields to optimize the brand image.

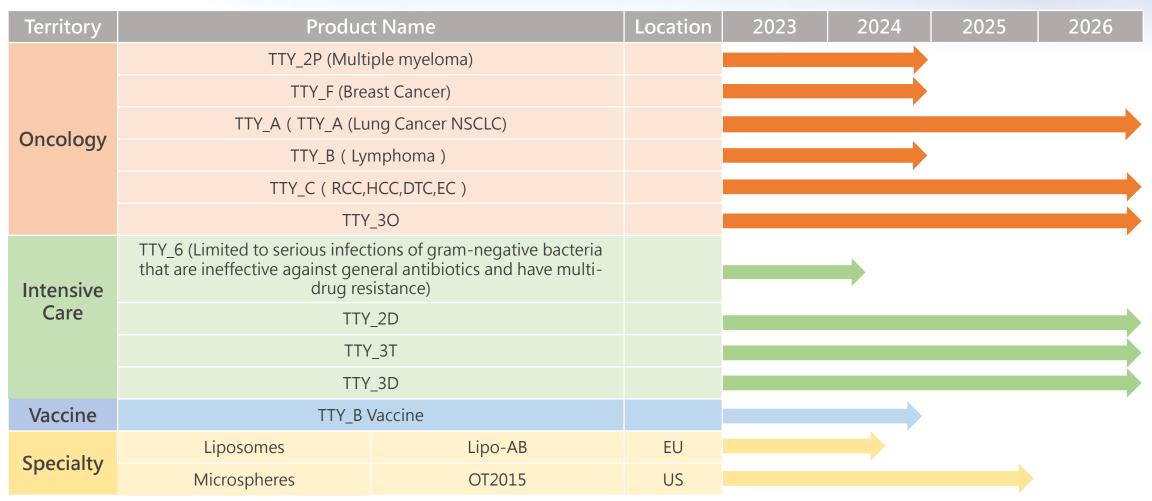


Core Strategies





Growth Momentum



Complete the product line through overseas cooperation, self-development and license-in.



Financial & ESG Performance

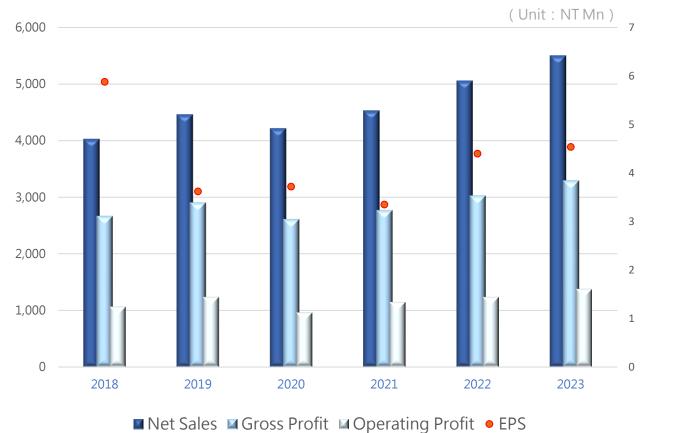
Company Overview

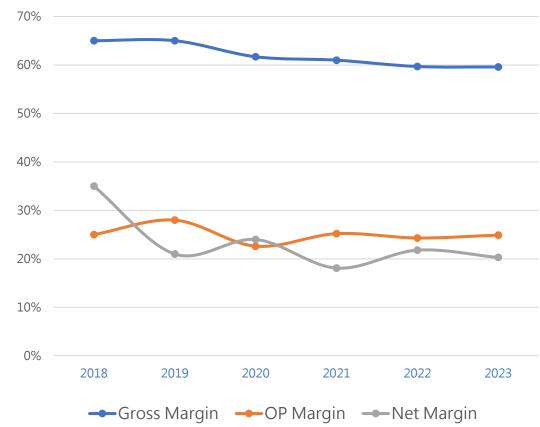
Market Deployment

Strategy Development



Brilliant Financial Performance

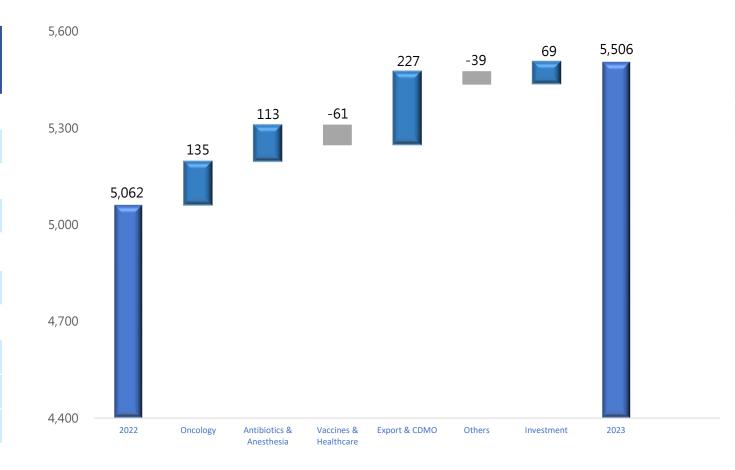






Income Statement for 2023

Item	2023	2022	Variance	YoY
	Amount	Amount		
Net Sales	5,506	5,062	444	9%
Gross Profit	3,287	3,021	266	9%
Operating Profit	1,372	1,228	144	12%
Income before Tax	1,419	1,408	11	1%
Net Income (Consolidated)	1,119	1,103	16	1%
Net Income (TTY)	1,129	1,094	35	3%
EPS (NT)	4.54	4.40	0.14	3%
Gross Margin	60%	60%	0%	
Operating Margin	25%	24%	1%	
Net Margin	20%	22%	-2%	



(Unit: NT Mn)



Dividend Payout






Excellent Performance



Year 2023
Revenue reached a new high



7 Consecutive Years

Ranked in the Top 5%

OTC companies by TWSE Corporate Governance Evaluation.

2 Consecutive Years

Healthcare Platinum Award TCSA Taiwan Enterprise Sustainability Award

2 Consecutive Sessions

Best Companies to
Work for in Asia 2022
Taiwan Edition

Health 2.0 Forum

Best Companies in the healthcare industry



Thanks for listening